

Bristol Serious Youth Violence: Problem Profile Data Update 2021



February 2021

Contents

Contents		L
Introductio	n	2
1.	Serious Youth Violence Offences- Overview	3
1.1	Overall Trends	3
1.2	Offender Profile	1
1.3	Victims Profile	5
1.4	Locality Profile	7

Introduction

This document provides an update to the data presented in the initial Bristol Problem Profile. Data from Avon & Somerset Police has been refreshed to include the full 2019/20 financial year and 2020/21 (up to and including January 2021).




1. Serious Youth Violence Offences- Overview

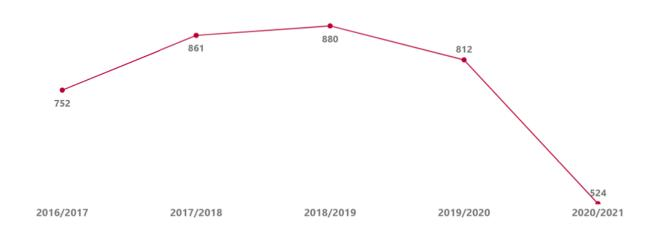
1.1 Overall Trends

Breakdown of Offences by Category and Financial Year

● 2016/2017 ● 2017/2018 ● 2018/2019 ● 2019/2020 ● 2020/2021



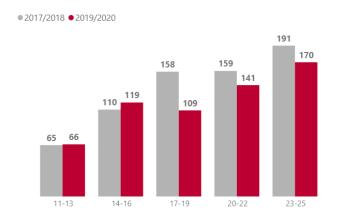
Total Offences by Financial Year



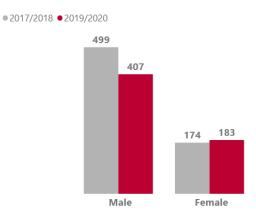
1.2 Offender Profile

Actual Bodily Harm (ABH)

ABH- Number of Unique Offenders by Age Group

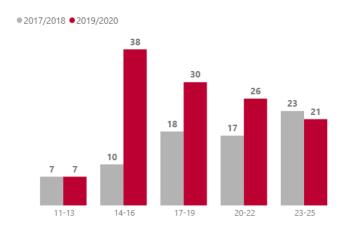


ABH- Number of Unique Offenders by Gender

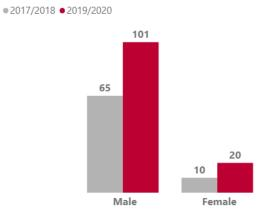


Knife Crime

Knife Crime- Number of Unique Offenders by Age Group



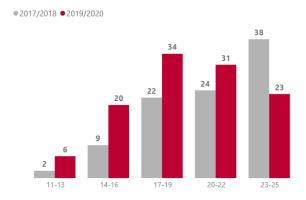
Knife Crime- Number of Unique Offenders by Gender



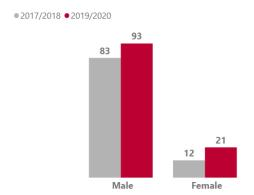
- 5

Grievous Bodily Harm (GBH)

GBH- Number of Unique Offenders by Age Group

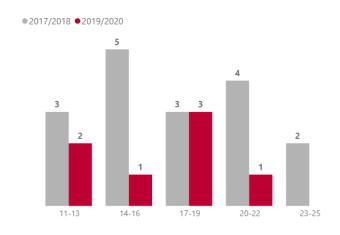


GBH- Number of Unique Offenders by Gender

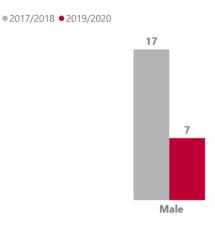


Gun Crime

Gun Crime- Number of Unique Offenders by Age Group

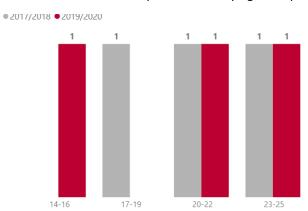


Gun Crime- Number of Unique Offenders by Gender

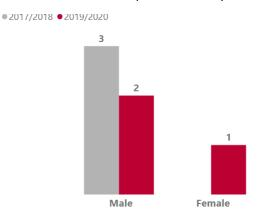


Homicide

Homicide- Number of Unique Offenders by Age Group

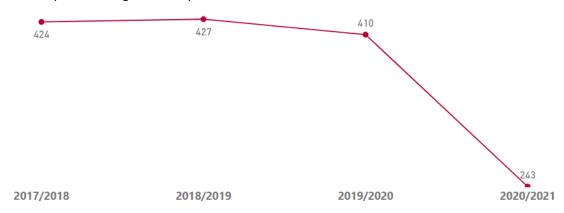


Homicide - Number of Unique Offenders by Gender

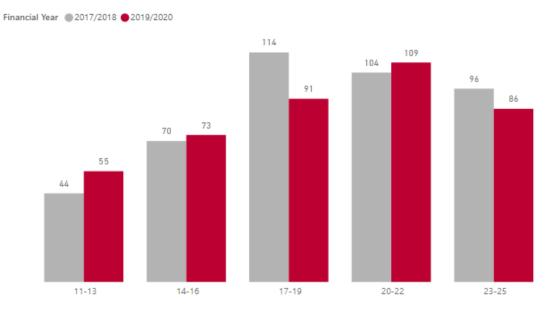


1.3 Victims Profile

Total Unique Victims aged 11-25 by Financial Year



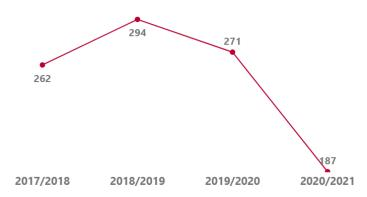
All Offences- Number of Unique Victims by Age Group



1.4 Locality Profile

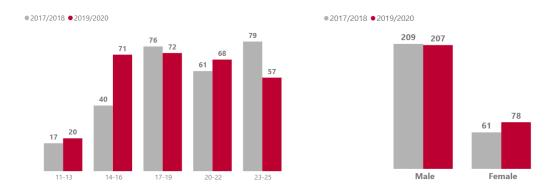
East Central

Total Offences by Financial Year

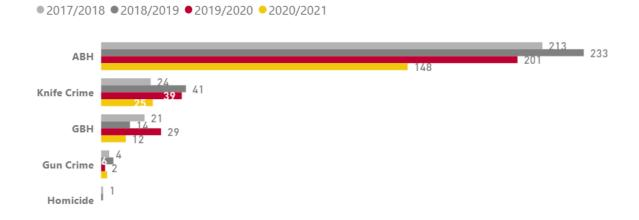


East Central- Number of Unique Offenders by Age Group

East Central - Number of Unique Offenders by Gender

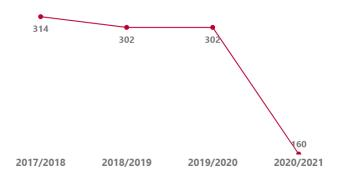


East Central - Breakdown of Offences by Category and Financial Year



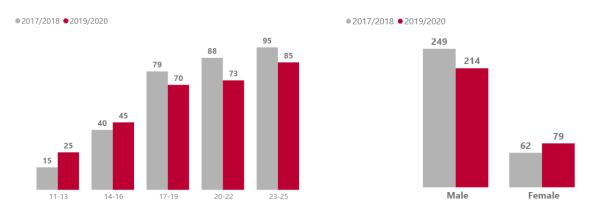
North

Total Offences by Financial Year

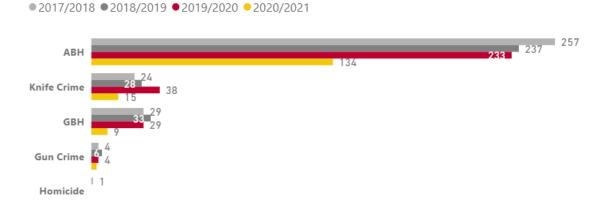


North- Number of Unique Offenders by Age Group

North - Number of Unique Offenders by Gender

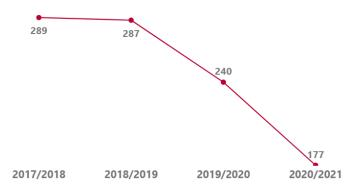


North - Breakdown of Offences by Category and Financial Year



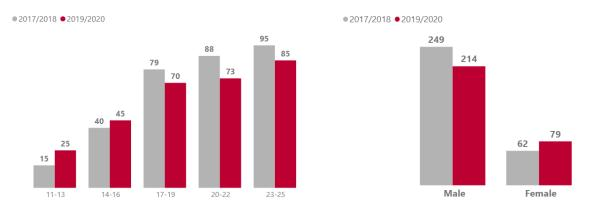
South

Total Offences by Financial Year



South- Number of Unique Offenders by Age Group

South - Number of Unique Offenders by Gender



South - Breakdown of Offences by Category and Financial Year

