

Learning Management System

Delegate User Manual





Table of Contents

Introduction
Conventions used in this document3
Objectives
How to register5
Your Details6
Login Details7
Logging In9
Logging out10
Pages10
Your History & Bookings10
Active Bookings11
Event History12
Active eLearning Courses12
eLearning History12
Your Payment History13
Your event waiting list13
Your Account14
Review your notifications14
Changing your password15
Events & Courses
Top Navigation bar16
Footer Navigation bar16
Finding an event



Events List	
See other dates	18
Upcoming occurrences notifications	18
Searching by venue, category or date	19
Booking onto an event	
Cancel a booking	22
Attending an event	22
QR Codes	
Delegate Managers	23
What is a delegate manager and how do you become one?	
What is a delegate manager and how do you become one? Delegate Management	
	23
Delegate Management	23
Delegate Management	23 24 25
Delegate Management Adding a delegate How to restrict a Delegate	23 24 25 26
Delegate Management Adding a delegate How to restrict a Delegate How to login as a Delegate	23 24 25 26 27
Delegate Management Adding a delegate How to restrict a Delegate How to login as a Delegate Booking your delegates	23 24 25 26 27 28



Introduction

The Learning Management System has been created to enhance your ability to book onto courses simply and efficiently. This is manual has been written for the delegates to assist them with booking the courses and or events.

Conventions used in this document

This manual uses icons to illustrate comments with the following purposes.

- 🛕 Warning
- ✓ Best Practice
- 🍈 Useful tips
- Navigate to

Objectives

This manual is designed to help you manage this system. It will cover:

- > How to register
- > How to log in and out
- > Navigating around the different pages of the site
- > Finding an event
- > Booking onto an event
- > Cancelling a booking





Communication

Site commu	inication				
Potenti					Login Register
Events & Courses	eLearning Courses	Our Work	What We Do	Why Us	
	28 > Light sabre training - S			•	More Occurences: Friday 10 April 2020 X Thursday 30 April 2020
Date & Time: TUESDAY 31 MAR Motify me of futu	CH 2020 (9 - 17) re occurences of this even	<u>t</u>			x By Venue:
Venue: Phew house, x Detail:					- Select Venue - • By Category:
This is to show the	basics on how to use the v	vapon			Select Category •

This is where your learning provider will communicate general information to you.

This is not always visisible.



How to register

Phew [®] Potential Realised	Login Register
Events & Courses Our Work What We Do Why Us	
Home > Events & Courses To use this booking system, you will first need to create a user account and once you have done this, you will be able to manage your own bookings, access course evaluations, certificates and access your training history. Please note: individuals must create their own account. There is no facility for one person to create an account in their name and book places for numerous members of staff. Events & Courses	By Venue: - Select Venue - ▼ By Category: - Select Category - ▼
Example Event SUNDAY 20 OCTOBER 2019 (r12 - 12) Venue: Phew - The Courtyard, Crowhill Farm Ravensden Road, Wilden Bedford, Bedfordshire MK44 2QS Places Available: 0 Cost: Please login or register for costings.	August 2019 Image: Constraint of the state
Login Register Terms & Conditions Address: Building 115 Bedford Technology Park N Call: 01234 779 050 Email: support@phew.org.uk	1K44 2YA
Learning Management System designed by Phew	

If you have not used the site before and have not been set up by an Administrator.

Click the **Register** button in the top right-hand corner to set an account up. You will be taken to the registration page which will have a series of fields for you to complete.

You only need to register once not every time you book a course if you have forgotten your password you can select the reset password on the Login screen.

<u>Phewl</u>
LEARNING MANAGEMENT SYSTEM

Your Details

Your Details		Your Details	
First Name *		First Name *	
Last Name *		Last Name *	
		Your Role/Job Title *	
Your Role/Job Title *		Your Organisation *	
Your Organisation *		What best describes your organisation *	Please Select 🔻
What best describes your organisation *	Please Select 🔹	your organisation	Please Select V
			None applicable? <u>Contact us</u>
Phone Number *		Finance Name *	
Mobile		Finance Email *	
Address *		Linemanager Namex *	
		Linemanger Emailx *	
		Phone Number *	
		Mobile	
		Address 1 *	
Dietary Requirements:			
		Address 2 *	
B 1 1 1 1			
Disabilities to be aware of			
		Disabilities to be	
		aware of	



This can be different depending on the features that have been switched on by the administrators in site settings.

- First Name: your first name.
- Surname: your surname.
- Your Role/Job Title: your job title.
- Your Organisation: the name of the organisation you work for, e.g. selfemployed.
- What best describes your organisation: this is a dropdown of the current

Organisation Types set up - these are representative of the different e.g.

sectors. Select from the drop-down which one, your organisation best suits.



Δ

Note these can be different depending your setup.

- Finance Name: type in the contact finance name.
- Finance e-mail: this would be the finance email address.
- Line manager name: this would be the line managers name.
- Line manager e-mail: type in your line manager email address.
- Phone Number: your phone number.
- Mobile: your mobile number.
- Address 1: your address.
- ✓ This can be your organisation's address.
 - Address 2: optional second address.
 - Dietary Requirements: if you have any dietary requirements please enter them here. e.g. vegan or gluten free.
 - Disabilities to be aware of: if you have any dietary requirements please enter them here aware of or that need to be accommodated, please enter them here.

Login Details

Login Details	
-	must be at least 8 characters long.
Email *	
Confirm Email *	
Password *	
Confirm Password *	8 more characters needed.
	8 more characters needed.

- **Email:** enter the email address that you would like to be associated with this account. You will need to use this to log in.
- **Confirm Email:** confirm the email entered above.
- **Password:** enter your password you would like to use for this account. You will need to enter this each time you log in.
- **Confirm Password:** confirm the password entered above.



• **Check box:** simply tick the box to confirm you are not a robot (spam). You must wait until the green tick has appeared in place of the white tick box before continuing.



Not all systems will have been set up with this check.

I'm not a robot	2
	reCAPTCHA Privacy - Terms

Once all the fields have been completed click the blue Register button

underneath the spam box.

Once registered, you will be directed back to the Events & Courses page and a

green message will appear confirming your registration.

k you for	registering, you can book on the site
СТ	Example Event SUNDAY 20 OCTOBER 2019 (12-12) Venue: Phew - The Courtyard, Crowhill Farm Ravensden Road, Wilden Bedford, Bedfordshire MK44 2QS Places Available: 0
	Cost: Free More Information & Book



Logging In

		B 14
Login		By Venue:
Email *		Select Venue •
Password *		
Password Reset		G January 20
Please complete the check below		Su Mo Tu We 1
		1 2 3 4
		8 9 10 11
l'an not e rebet		15 16 17 18
l'm not a robot	reCAPTCHA	15 16 17 18 22 23 24 25

Go to the relevant Board's Events and Courses website or page.

At the top on the right-hand-side you will see two buttons, one labelled Login and one Register.

To login, simply click the Login button.

You will be taken to a new page where you will be prompted to enter your email address and password that you registered with.

Once you have entered these details, you will need to tick the box to confirm you are not a robot (spam).



Not all systems will have been set up with this check.

You must wait until the green tick has appeared in place of the white tick box before continuing.

Once all the fields have been completed click the Login button underneath the spam box.



Logging out



In the top right-hand side of the screen buttons you will see the Logout button.

Alternatively, at the bottom left next to the terms and conditions button.

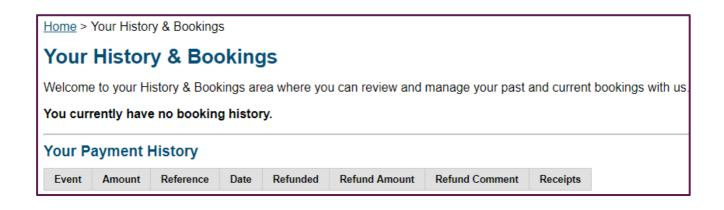
If you would like to logout of the system at any time simply click either of these buttons.

Pages



At the top right of the screen you will see three buttons directing you to different pages on the site.

Your History & Bookings





This is where you will find all the information relating to bookings you have made for past and future events. If you are new to the system and have not yet booked on to anything this page will simply say You currently have no booking history.

Active Bookings

You are now booked.					
Active Bookings					
Information	Cancelled	Cancel	Actions		
How to create a Project in Asana Phew - The Courtyard, Crowhill Farm Ravensden 2QS 23-08-2019 (9:30 - 12:30) Active Bookings	Road, Wilden Bedford	d, Bedfordshire MK44	No	<u>Cancel</u>	
Information	Cancelled	Cancel		Actio	ons
Light sabre training - Stage 1 Phew house - x 20-03-2020 (9 - 12)	Yes	This has been of Cancelled 1234	ancelled:		

This will give you an overview of all the upcoming events that you are currently

booked on to.

- Information: you will see the event title, location, date and time.
- Cancelled: there will be either Yes or No depending on whether you have cancelled this booking or not.
- Cancel: option to cancel it if you haven't already done so and providing you are still within the cancellation time period. If the event has been cancelled it will state with a reason.
- Actions: there are different actions that can be required such as:
- Complete an evaluation.
- Download your certificate.
- On occasion there may be a further evaluation to complete.



Event History

Information	Attended	Cancelled	Certificate
Flight Training Tatooine Star base - Tatooine 26-09-2019 <i>(</i> 9:30 - 17:00)	No	No	
Flight Training Tatooine Star base - Tatooine 16-10-2019 (9.30 - 16.30)	No	No	
Force Training Tatooine Star base - Tatooine 30-10-2019 (9:30 - 17:00)	No	Yes This has been cancelled: Trainer in car accident we will be rearranging	

This table shows all bookings you have made for past events.

- Information: you will see the event title, location, date and time.
- Attended: there will be a **Yes or No** regarding whether you have attended this event or not.
- Cancelled: there will be a Yes or No regarding whether you cancelled this booking or not. If the event has been cancelled it will state here as well.
- Certificate: there will be a link to access your certificate (if applicable) unless you need to complete an evaluation first.

Active eLearning Courses

Load Course	Cancel
	Cancel
	Load Course

This will show the list of eLearning courses you have booked on to.

eLearning History

Title	Cancelled	Result	Reattempt	Certificate
An Awareness of Child Abuse and Neglect	No	Passed	Not required	Download



This will give you a list of the eLearning courses you have completed with the result and the ability to download your certificate.

Your Payment History

Event	Amount	Reference	Date	Refunded	Refund Amount	Refund Comment	Receipts
An Awareness of Child Abuse and Neglect	£36.00	2Z548JBFHQ7H	14-03-2020				O
01-01-1970							

- Event: will give the event title, location and date.
- Amount: will show the cost to attend the event.
- **Reference:** will be the event payment reference.
- Date: is the invoice date.
- Refunded: will show a Yes or No answer as to whether you have been refunded or not.
- Refund Amount: will show the amount in pounds you have been refunded (if applicable).
- Refund Comment: shows the comment given regarding the refund (if applicable).
- Invoice: will show an arrow icon that you can click on to download your invoice.

Your event waiting list

Title	Location	Date	Places	Leave List
Another Event2	Phew house	20-03-2020 (10 - 12)	18	•
Light sabre training - Stage 1	Phew house	31-03-2020 (9 - 17)	0	

As a delegate you can add yourself to a waiting list for the course you wish to attend if it is complete. You can leave the list if you do not want to go on the list or no longer can attend if a place becomes available.



If you click that you wish to leave the list, you will be asked "Are you are sure you wish to leave this waiting list?" select OK to leave or Cancel to save.

Your Account

Email: (Updates your username)	DarthVada.phew@gmail.com
Password	Add New Password
New Password	••••••
Finance Name:	
Finance Email:	hilary.williams@phew.org.uk
Linemanager Namex:	
Linemanger Emailx:	

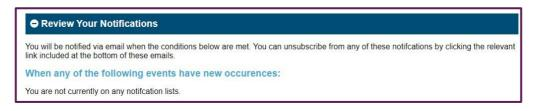
Disabilities:	
	Update

This page shows you your account details and allows you to make any changes

and or updates to your personal information such as password change or adding line and of finance emails if required.

Click the **Update** button at the bottom of the page to save any changes.

Review your notifications



This section also allows you to view any notifications setup by you or on your

behalf by the website, such as for upcoming event occurrences.



Changing your password



To change your password, click the Add New Password button shown

underneath your email address details on the Your Details page.

Once you click the button, a new field labelled New Password will appear below.

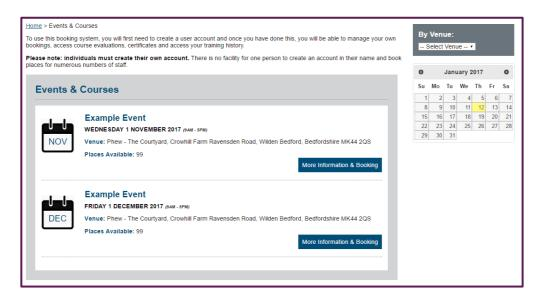
Enter your new password here.



If your character is not long enough to meet security requirements, a text notice will appear under the field to tell you how many more characters you need to enter.

Once you have entered a suitable password, click the Add New Password button again and the changes will be saved.

Events & Courses





Here you will see a list of all upcoming events and courses, along with search functionalities and a link to find out more information and book on for each course. This will be covered in further detail later in the manual.

Top Navigation bar



Underneath the organisation's logo you will see the navigation bar running across the screen. The first option will be **Events & Courses**, but the titles of the other page links will differ depends on your organisation's website. All links apart from the **Events & Courses** tab will take you to the organisation's main website.

Footer Navigation bar



In the footer at the bottom of the page you will see different buttons depending on how the system has been created.

- Your History & Bookings: this takes you to your history and bookings.
- Logout: ability to log out of the system.
- Terms & Conditions: All event booking terms and conditions will be detailed here for your reference.
- Privacy Policy: this references the companies privacy policy (GDPR).



- Accessibility statement: this references the companies accessibility statement.
- Cookies Policy: this references the companies cookies policy.

Finding an event

Events List

	Example Event
	THURSDAY 7 DECEMBER 2017 (10 - 10)
2	Venue: Phew - The Courtyard, Crowhill Farm Ravensden Road, Wilden Bedford, Bedfordshire MK44 2QS
	Places Available: 20
	Prerequisite: Alternative event (Attended no longer than 6 prior to this event)
	Notify me of future occurences of this event
	More Information & Book

Click on Events & Courses will take you to a list of upcoming events.

Note: This can also be accessed by going directly to the booking system website address.

For each event you will see a calendar icon on the left with the month of the

event, then to the right of that will be the event's title, full date, time, venue,

booking status and places available and cost (if applicable).



See other dates

SEP	Example Event THURSDAY 19 SEPTEMBER 2019 (9:30 - 17:00) Venue: Phew - The Courtyard, Crowhill Farm Ravensden Road, Wilden Bedford, Bedfordshire MK44 2QS Places Available: 0 Cost: Free Mark See other dates
Events	& Courses : Example Event
SEP	Example Event THURSDAY 19 SEPTEMBER 2019 (9:30 - 17:00) Venue: Phew - The Courtyard, Crowhill Farm Ravensden Road, Wilden Bedford, Bedfordshire MK44 2QS Places Available: 0 Cost: Free - Go back to all events & courses More Information & Booking

Underneath the event information will be a text button option to See other dates; this will take you to a similar list displaying all the same information for each occurrence of that chosen event.

You may want to use this if, for example, you would like to attend the event but cannot make the time and date shown. To go back to the main list, click the **Go** back to all events & courses link.

Upcoming occurrences notifications

You can subscribe for notifications of future occurrences of an event by **using Notify me of future occurrences of this event**. If you **click this link**, then you would be sent emails and notifications for when future occurrences of this event take place.



On the right-hand side you will see a button labelled **More Information & Booking**, this will be covered in more detail in the **Booking onto an event** section on the manual.

Searching by venue, category or date



Located on the right-hand side of the **Events & Courses** page they allow you to search for events either by venue category and or date. Within this box is a dropdown menu which will display all the registered locations or categories for this organisation.

If you want to search for an event **By Venue** (location) and or **By Category** you can do so here by selecting the relevant one from the drop-down. To Search by date, select the day in the calendar.

✓ The dates in bold have events on them.

Once you have selected the venue, category or date, the page will refresh and to the left will show the events available.

If there are no upcoming events taking place the events list will be blank.



Booking onto an event

More Information & Booking

Date 8 Time	
THURBOAY 31 NOVEMB	ER 2019 ware - marc
Venue:	
Phow, The Courtyani, Co	whill Form Revenuelan Road, Wildon Bestford, Bestfordshire MK44 2QB
Detail	
bibendum, Maecones ma seglids tellus, vilee téstig semilerentum respac. Gra Peterlesque gravita sit a	et, sonnendetar andersong util for molester richt al ingen det socials. Dones men util veren av vel o per porus, accurate an entite est, o-accivate qui arms de tristique in sugar util poruser. La renz 11 envertiment en grin et al util la overa i Paris si mene ligista theglin, util energiere terror ege us grine al distant heglis. Ettern a vella laslas, legendiat massa si, peteriensper terror ege cell fumit en la lasdicas.
Places Available:	
Dooking:	
"Regired Fed Phow Admin Emoil *	
hiary allients dathers	ma uk
Phone Addresses 1	
Deliting 115 Bedina Indunatory P MICLE 21/A	an a
Rovin New	
Type: Biandard Event	
hesparaes.	
Jac Breen Trainer:	
H Williams	
Venue Details: Plane, The Courtyant, Car (01254-005-042) Website is PHEW HQ1	sahil Paren Revenuelan Rosal, Wilden Reviland, Reviberbilden MC44 202
Ann (1999 - 1999) 25.10.26 2.10 0.1996 2.10	
	Newton Revelop Review 0

Once you have found an event you would like to book on to, click the More

Information and Booking button to the right-hand side of the event details.

You will be directed to a new page with full event details.

This will include the:

- Event title: the name of the event.
- Date and time: the date and time of the event.
- Venue: where the event is taking place.
- Detail: a more in-depth details of the event.
- Places available: the number of places available.
- Booking: either a button to book on to the course or a message informing you that booking has closed.

Under further information there are:

- Type: type of event.
- Enquiries: who to contact if you require further information.
- Trainers name: if this has been added by the event administrator.
- Venue details: the venue details and an interactive map.



Places Available:	
12	
Booking:	
* Required Field	
Phew Admin Email *	
hilary.williams@phew.org.uk	
Phew Address *	
Building 115 Bedford Technology Park MK44 2YA	
Phew By booking on this event you agree Book Now	a to the terms and conditions.

By clicking the Book Now button you will be booked onto the course.

If there is a Pre-Booking evaluation, then you are required to fill this out before booking onto the event.

Not all events will have been set up with this check.

Down the right-hand side of the page towards the top you will see a box with a link to more occurrences of the same event as well as the venue and date search boxes.



Cancel a booking

ctive Bookings			
Information	Cancelled	Cancel	Actions
Potions course			
Phew house - x	No	Cancel	
30-09-2050 (10 - 10), 30-10-2050 (10 - 10), 30-11-2050 (10 - 10)			

To cancel a booking simply go to the Your History & Bookings page and select the cancel option alongside the relevant event in the Active Bookings table. If you are no longer in the cancellation period for this event, this will be shown in the Cancel space in the table.

Attending an event

QR Codes



In some instances when you book onto an event and attend that event you will be required to bring a **QR code** with you. You will be notified of this by email and you will need to print this off and bring it with you on the day of the event.



Delegate Managers

What is a delegate manager and how do you become one?

Delegate managers are a special type of delegate which can add and manage other delegates within their organisation. This is useful for office administrators or other managers who which to book multiple members of their staff on courses and keep track of their progress.

To become a delegate manager

- You must register as a normal delegate
- Then request an upgrade by using the contact details on the site (Phone or Email).
- When you request upgrade to a delegate manager please ensure you ask for all the delegates already registered on the system and that are part of your organisation to be linked to you.

This is important so you don't have to re-register delegates.

Delegate Management



Your Delegates

Below are a list of delegates which you manage. You can login as each delegate to edit their personal information or view their history. If a delegate is marked as restricted below this means they cannot book on the system if they were to login individually.

Manage Delegates

Surname	First Name	Organisation	Username/Email	Restricted	Login as
Leia	Princess	Star Wars	PrincessLeia.phew@gmail.com	0	
Mccallum	Kern	Phew	kern123		•)
Skywalker	Luke	Star Wars	Lukeskywalker.phew@gmail.com	O	•)
Solo	Hans	Star Wars	user4@gmail.com	Ø	•
Vader	Darth	Star Wars	user2@gmail.com	0	

If you are setup as a delegate manager, you can still do all the actions as a normal

delegate, e.g. book on events etc except when you login you will have an extra



button at the top right called Manage Delegates. Delegate managers can allow the delegates to book there own courses unless they use the **Restricted** button which will allow them to log on complete their evaluations and download their certificates.

Adding a delegate

Add Delegate

To add a delegate simply click this link from the delegate managers screen

From here you can fill out the details of the delegate:



The login details can be different depending on how the site has been set up.

- First Name:
- Last Name:
- Role/Title:
- Organisation: automatically filled in
- Organisation Type: automatically filled in
- Phone: work phone.
- Mobile:
- Address: this is their work address.
- Correspondence address:
- Email/Username:
- Password:
- Admin Email: automatically filled in and can be changed.
- Dietary requirements: special requirements, e.g. vegan
- Disabilities: any disabilities, e.g. wheelchair

Then select Add button.

it is not a requirement of a delegate added in this way for them to have an email address, e.g. Domestic staff.



everything * is a mandatory field and must be completed.

Once you have added a delegate you can provide the delegate with their login details.

The delegate will be able to login as normal and allow them to login as a normal

delegate would do.

This will allow them to book courses and complete evaluations.

if Restricted has been set up they will only be able to complete evaluations.

How to restrict a Delegate

Surname	First Name	Organisation	Username/Email	Restricted	Login as
Brace	Jazmine	Phew	jazmine.brace@phew.org.uk	Ο	•
Surname	First Name	Organisation	Username/Email	Restricted	Login as

Once you have added a delegate, they will appear on the delegate manager list. You can toggle the **restrict** button against a delegate to stop them from booking on a course should they ever login individually.

For example, you may give them their login details to login and complete an evaluation to access their certificate but in doing so you would like to ensure they don't book their self on any other courses.



How to login as a Delegate

Please note you are logged in as: Hilary Williams. Admin home								
Pheneti	al Realised			M	fanage Delegates	Your History & Bookir	rgs Your Account	Admin
Events & Courses	eLearning Courses	Our Work	What We Do	Why Us				
Home > Delegate Management Delegate Management Select Venue Select Venue								

Clicking the login as button will log you in as that delegate. At the top of the

screen you will see you are logged in as the delegate.

Once you are logged in as a delegate you can access their history under:

- Your History & Bookings
- Their details under Your Account.

You should login as a delegate if you would like to update their personal details or would like to check their course history.

If you wish to stop being logged in as a delegate, you can return the delegate home screen via Manage Delegates:



Booking your delegates

Booking:				
Select delegates to book, you may book a maximum of 5.				
Surname	First Name	Book		
Williams	Hilary			
Brace	Jazmine			

Once you have your delegates setup you can simply book them via visiting a

course and selecting which you would like to book (this list will include yourself).

- Go to the Events and Courses page.
- Select the Course or Event you wish to book.
- Select More information & Booking button.
- Under Booking you will see your list of delegates including yourself.

A there will typically be a maximum number of delegates which you manage

that can be booked onto a course.

- Simply tick against the names of the delegates you would like to book.
- Check that the Admin email and the Address are completed.
- Tick the check box to state that you agree to the terms and conditions.
- Then select the Book Now button.

Once you have booked delegates in this way or if a delegate that is linked to you

ever books on an event individually



you will receive all the reminders on behalf of that delegate.



Document Control

This document is maintained as an electronic document.

Document information

Document Title	Delegate manual for WordPress			
Author(s)	Hilary Williams			
Version number	4.00	Document owner	Hilary Williams	
Date approved		Document status	Live	
Effective date		Approved by	Kirsty Hepburn	
Superseded version	3.00	Date of next review	Apr 2020	

Revision history

System Version	Revision No.	Date	Summary of changes	Revision marks
Ver 2	1.0	Jul 2018	Updated	
Ver 3		Aug 2019	Complete review of the manual and structure and update to mark new features.	
Ver 4		Mar 2020	Moved to new template and added the new features line and finance manager and the New waiting list feature	

Contact your Learning Management provider

